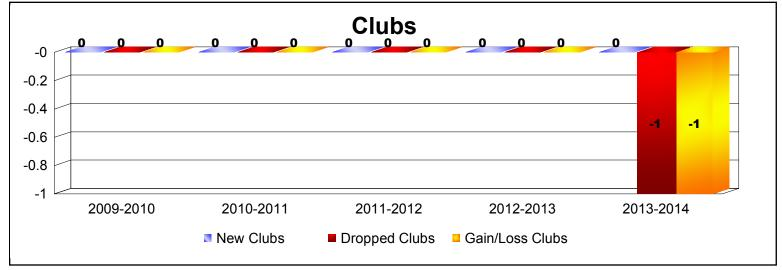
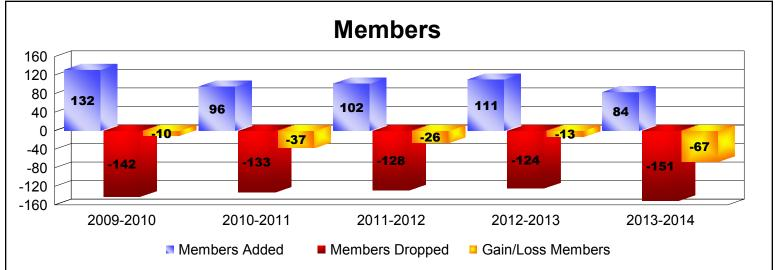
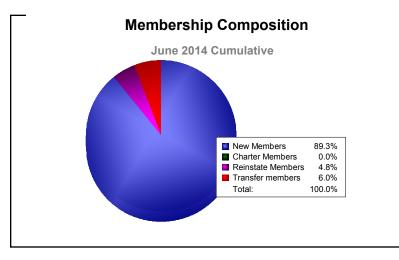
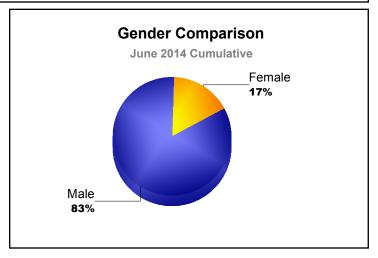
District 11 D2 As of June 2014 Cumulative

Year	New Clubs	Dropped Clubs	Gain/ Loss Clubs	New Members	Charter Members	Reinstate Members	Transfer Members	Total Member Added	Total Members Dropped	Gain/ Loss Members
2009-2010	0	0	0	119	0	7	6	132	-142	-10
2010-2011	0	0	0	88	0	4	4	96	-133	-37
2011-2012	0	0	0	89	0	6	7	102	-128	-26
2012-2013	0	0	0	106	1	3	1	111	-124	-13
2013-2014	0	-1	-1	75	0	4	5	84	-151	-67
Average	0	0	0	95	0	5	5	105	-136	-31









MBR0065 Page 1 of 1 9/2/2014 12:28:29PM